Total Hardness Titrets® Kit

K-4502: 2 - 20 ppm **K-4520**: 20 - 200 ppm **K-4585**: 100 - 1000 ppm

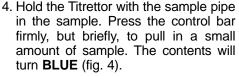
Test Procedure

- 1. Fill the sample cup to the 25 mL mark with the sample to be tested (fig. 1).
- 2. Snap the tip of the ampoule at the black snap ring (fig. 2).

NOTE: When the tip is snapped, the flexible tubing will remain in place on the neck of the ampoule.

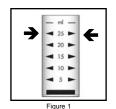
3. Lift the control bar and insert the Titret assembly into the Titrettor (fig. 3).

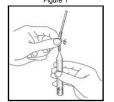
NOTE: The rigid sample pipe will extend approximately 1.5 inches beyond the body of the Titrettor.

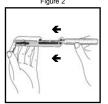


NOTE: NEVER press the control bar unless the sample pipe is in the sample.

- 5. Press the control bar again to draw another small amount of sample into the ampoule (fig. 4).
- Rock the entire assembly to mix the contents of the ampoule. Watch for a color change from **BLUE to PINK**.



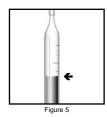






7. Repeat steps 5 and 6 until a permanent color change occurs.

When the color of the liquid in the ampoule changes to PINK, remove the ampoule from the Titrettor. Hold the ampoule, tip pointed upward, and read the scale opposite the liquid level (fig. 5). Results are expressed in ppm (mg/Liter) calcium carbonate (CaCO₃).



NOTE: To convert to grains per gallon, divide test result by 17.16.

Interpretation of Test Results

If the contents of the ampoule do not turn **blue** in Step # 4, the hardness concentration in the sample is above the test range. If the ampoule fills completely and the contents do not turn **pink**, the hardness concentration is below the test range.

Test Method

The Total Hardness Titrets^{®1} test method employs the ethylenediaminetetraacetic acid (EDTA) titrimetric chemistry.^{2,3} In an alkaline solution, EDTA forms a chelated soluble complex with calcium and magnesium ions. Calmagite is used as the endpoint indicator.

- 1. Titrets is a registered trademark of CHEMetrics, Inc. U.S. Patent No. 4,332,769
- 2. APHA Standard Methods, 22nd ed., Method 2340 C 1997
- 3. EPA Methods for Chemical Analysis of Water & Wastes, method 130.2 (1983)

Safety Information

Read SDS (available at www.chemetrics.com) before performing this test procedure. Wear safety glasses and protective gloves.

Visit www.chemetrics.com to view product demonstration videos.

Always follow the test procedure above to perform a test.



www.chemetrics.com 4295 Catlett Road, Midland, VA 22728 U.S.A. Phone: (800) 356-3072; Fax: (540) 788-4856 E-Mail: orders@chemetrics.com Feb. 18. Rev. 16